Tourist profile by municipality

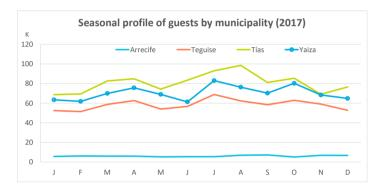
Lanzarote (2017)

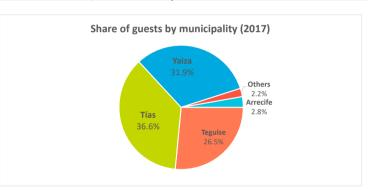


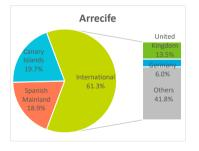
GUESTS IN ACCOMMODATION

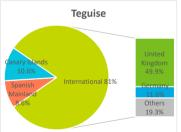
			Municipalit	y of stay			Accommodation	n type
Place of residence:	Arrecife	Teguise	Tías	Yaiza	Others	Lanzarote	Hotel	Apartment
International	45,233	566,390	863,835	739,695	54,558	2,269,711	1,406,074	863,637
- United Kingdom	9,968	349,592	427,586	389,560	16,063	1,192,769	672,424	520,345
- Germany	4,451	81,374	120,598	107,588	6,310	320,321	271,785	48,536
Spanish Mainland	13,956	60,132	58,948	83,366	713	217,115	163,979	53,136
Canary Islands	14,542	74,090	44,621	21,280	1,574	156,107	79,113	76,994
Total	73,731	700,612	967,404	844,341	56,845	2,642,933	1,649,166	993,767

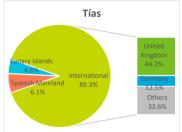
	Municipality of stay (%)						Accommodation t	:ype (%)
Place of residence:	Arrecife	Teguise	Tías	Yaiza	Others	Lanzarote	Hotel	Apartment
International	61.3%	80.8%	89.3%	87.6%	96.0%	85.9%	85.3%	86.9%
- United Kingdom	13.5%	49.9%	44.2%	46.1%	28.3%	45.1%	40.8%	52.4%
- Germany	6.0%	11.6%	12.5%	12.7%	11.1%	12.1%	16.5%	4.9%
Spanish Mainland	18.9%	8.6%	6.1%	9.9%	1.3%	8.2%	9.9%	5.3%
Canary Islands	19.7%	10.6%	4.6%	2.5%	2.8%	5.9%	4.8%	7.7%
Total	100%	100%	100%	100%	100%	100%	100%	100%

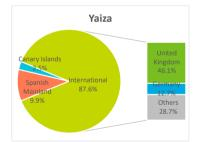












Other indicators

			Municipa	lity (%)		1	Accommodat	tion type (%)
	Arrecife	Teguise	Tías	Yaiza	Others	Lanzarote	Hotel	Apartment
Bednights								
International	214,791	4,767,067	7,353,989	5,998,757	513,113	18,847,717	11,117,254	7,730,463
- United Kingdom	54,361	2,900,046	3,568,882	3,194,090	131,588	9,848,967	5,146,240	4,702,727
- Germany	25,747	758,268	1,207,543	924,487	64,426	2,980,471	2,428,231	552,240
Spanish Mainland	53,101	323,191	386,734	580,044	4,472	1,347,542	1,018,482	329,060
Canary Islands	32,078	400,425	188,369	116,520	7,317	744,709	398,342	346,367
Total	299,970	5,490,683	7,929,092	6,695,321	524,902	20,939,968	12,534,078	8,405,890
Lenght of stay								
International	4.8	8.4	8.5	8.1		8.3	7.9	9.0
- United Kingdom	5.5	8.3	8.4	8.2		8.3	7.7	9.2
- Germany	5.8	9.3	10.0	8.6		9.3	8.9	10.9
Spanish Mainland	3.0	5.4	5.6	6.7		5.6	5.8	5.2
Canary Islands	2.2	5.4	4.2	5.5		4.8	5.0	4.1
Total	4.1	7.8	8.2	7.9		7.9	7.6	8.5
ADR (€)	59.2	74.3	67.9	87.4		76.4	88.9	56.9
RevPar (€)	46.4	65.1	56.2	76.0		65.0	76.6	47.6
Bed-space ocuppancy rate (%)	72.4	85.2	75.4	81.9		79.5	82.1	75.8
Occupancy rate per room/apart.(%)	78.3	87.6	82.8	87.0		85.2	86.1	83.7

Sources: Encuestas de alojamiento turístico hotelero y extrahotelero (ISTAC).

Note 1: guests checking in as new arrivals. Note 2: Occupancy rate could be above 100% because of extra beds.

Tourist profile by municipality Lanzarote (2017)



Profile of tourist visiting Lanzarote by municipality of stay

How many are they and how much do they spend?

Who are they?



	Arrecife	Teguise	Tías	Yaiza	Lanzarote
Tourist arrivals (> 16 years old)	64,053	596,557	920,652	826,040	2,488,213
Average daily expenditure (€)	141.63	126.16	128.33	145.41	134.14
. in their place of residence	95.87	93.16	87.48	113.72	97.97
. in the Canary Islands	45.76	33.00	40.85	31.70	36.17
Average lenght of stay	7.10	8.77	8.99	8.63	8.76
Turnover per tourist (€)	911	1,020	1,068	1,167	1,087
Total turnover (> 16 years old) (€m)	58	608	984	963.7	2,705
Share of total turnover	2.2%	22.5%	36.4%	35.6%	100%
Share of total tourists	2.6%	24.0%	37.0%	33.2%	100%

Where are they from?



	Arrecife	Teguise	Tías	Yaiza	Lanzarote
Tourists (> 16 years old)					
United Kingdom	22,566	341,394	382,788	441,840	1,188,588
Germany	4,406	77,350	125,381	87,984	295,121
Spanish Mainland	17,017	40,807	49,231	80,616	187,671
Others	20,063	137,007	363,251	215,600	735,921
Share by place of residence (%)					
United Kingdom	1.9%	28.7%	32.2%	37.2%	100%
Germany	1.5%	26.2%	42.5%	29.8%	100%
Spanish Mainland	9.1%	21.7%	26.2%	43.0%	100%
Others	2.7%	18.6%	49.4%	29.3%	100%

How do they book?



	Arrecife	Teguise	Tías	Yaiza	Lanzarote
	Arrecire	reguise	1105	Talza	Lanzarote
Flight booking					
Tour Operator	29.9%	46.3%	38.7%	47.4%	42.8%
Airline	42.0%	26.3%	33.9%	23.0%	29.4%
Travel agency (High street)	7.8%	15.4%	17.4%	20.0%	17.1%
Online Travel Agency (OTA)	20.3%	12.0%	10.0%	9.6%	10.7%
Accommodation booking					
Tour Operator	27.0%	47.0%	38.6%	45.3%	42.3%
Accommodation	18.8%	16.0%	21.6%	17.0%	19.1%
Travel agency (High street)	11.3%	17.6%	19.2%	21.3%	18.9%
Online Travel Agency (OTA)	43.0%	19.3%	20.6%	16.4%	19.7%

What do they book at their place of residence?



	Arrecife	Teguise	Tías	Yaiza	Lanzarote
Flight only	11.2%	5.1%	5.3%	3.5%	5.0%
Flight & accommodation (room only)	29.2%	23.7%	44.0%	18.4%	30.9%
Flight & accommodation (B&B)	26.7%	8.0%	7.4%	7.3%	8.0%
Flight & accommodation (half board)	25.6%	17.3%	14.9%	23.5%	18.4%
Flight & accommodation (full board)	4.8%	2.9%	3.0%	3.2%	3.1%
Flight & accommodation (all inclusive)	2.5%	42.7%	24.8%	44.0%	34.2%
% Tourists using low-cost airlines	76.4%	60.9%	60.0%	54.3%	59.0%
Other expenses in their place of residence	ce:				
- Excursions	9.7%	3.9%	3.3%	5.1%	4.3%
- Car rental	17.9%	10.1%	8.5%	12.5%	11.0%
- Other expenses	5.8%	8.6%	5.0%	8.1%	8.2%

What is their main reason for coming?

Trip reasons	Arrecife	Teguise	Tías	Yaiza	Lanzarote
Holidays	94.3%	98.7%	98.5%	98.7%	98.4%
Professional or family reasons	4.9%	0.9%	1.1%	1.0%	1.2%
Other reason	0.8%	0.4%	0.5%	0.3%	0.4%

	Arrecife	Teguise	Tías	Yaiza	Lanzarote
Gender					
Percentage of men	52.1%	46.1%	46.0%	49.5%	47.6%
Percentage of women	47.9%	53.9%	54.0%	50.5%	52.4%
Age range					
16-44 years old	47.1%	40.2%	34.5%	36.7%	37.3%
Over 44 yeras old	52.9%	59.8%	65.5%	63.3%	62.7%
Occupation					
Active	75.8%	71.1%	69.3%	70.8%	70.8%
Inactive	24.2%	28.9%	30.7%	29.2%	29.2%
Annual household income level					
€12,000 - €48,000	65.8%	56.9%	52.8%	45.0%	51.2%
More than €48,000	34.2%	43.1%	47.2%	55.0%	48.8%

Who do they come with?



	Arrecife	Teguise	Tías	Yaiza	Lanzarote
Partner	62.7%	77.4%	77.8%	79.0%	77.4%
Children	12.7%	28.1%	24.2%	36.4%	29.0%
Other relatives	8.8%	10.4%	12.1%	14.9%	12.5%
Others	9.3%	8.1%	7.5%	5.6%	7.3%
With children (< 13 year old)	4.7%	20.4%	17.3%	27.3%	21.0%
* Multi-choise question					

Where do they stay?



	Arrecife	Teguise	Tías	Yaiza	Lanzarote
Type of accommodation					
All markets	100%	100%	100%	100%	100%
- Hotel	81.5%	52.8%	38.7%	76.6%	56.2%
- Apartment	9.1%	44.8%	59.6%	21.5%	41.6%
- Other type of accommodation	9.4%	2.4%	1.7%	1.9%	2.3%
German market	100%	100%	100%	100%	100%
- Hotel	80.3%	70.9%	66.1%	82.7%	71.2%
- Apartment	5.2%	26.2%	32.9%	15.9%	26.6%
- Other type of accommodation	14.6%	2.9%	1.0%	1.4%	2.2%
Spanish Mainland market	100%	100%	100%	100%	100%
- Hotel	66.5%	54.2%	37.1%	88.6%	63.4%
- Apartment	11.7%	39.1%	59.3%	9.0%	30.7%
- Other type of accommodation	21.9%	6.7%	3.6%	2.3%	5.9%
British market	100%	100%	100%	100%	100%
- Hotel	95.2%	45.7%	31.6%	73.2%	52.5%
- Apartment	4.8%	52.4%	66.4%	24.6%	45.4%
- Other type of accommodation	0.0%	1.9%	2.0%	2.2%	2.1%
Other markets	100%	100%	100%	100%	100%
- Hotel	79.2%	59.7%	37.0%	76.6%	54.1%
- Apartment	12.4%	38.3%	61.7%	22.2%	44.2%
- Other type of accommodation	8.4%	2.0%	1.4%	1.2%	1.7%
Lenght of stay by type of accommo	dation				
All markets					
- Hotel	6.7	8.2	8.5	8.3	8.2
- Apartment	8.5	9.3	9.3	9.3	9.3
- Other type of accommodation	9.1	13.3	10.9	17.1	12.9

How many islands did they visit in this trip?



Number of islands	Arrecife	Teguise	Tías	Yaiza	Lanzarote
One island	88.6%	91.4%	92.4%	89.7%	91.0%
Two islands	9.8%	7.5%	5.9%	9.0%	7.6%
Three or more islands	1.5%	1.0%	1.7%	1.4%	1.4%

Tourist profile by municipality Lanzarote (2017)



What did motivate them to come?

Why do they choose Lanzarote?

j

How do they rate the following features and services? Q

	Arrecife	Teguise	Tías	Yaiza	Lanzarote
Previous visits to the Canary Islands	50.4%	70.9%	75.3%	67.0%	70.6%
Recommendation by friends/relatives	42.9%	34.8%	35.9%	36.9%	36.2%
Tour Operator's brochure or catalogue	3.7%	8.6%	7.1%	9.8%	8.1%
Recommendation by Travel Agent	2.7%	8.3%	8.8%	9.6%	8.5%
Internet	39.7%	31.3%	25.9%	28.5%	28.4%
Others	15.0%	10.0%	8.9%	9.4%	9.7%

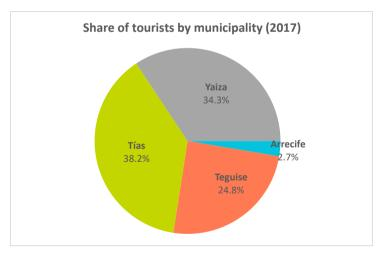
Others	15.0%	10.0%	8.9%
* Multi-choise question			

	Arrecife	Teguise	Tías	Yaiza	Lanzarote
Climate/sun	83.8%	93.2%	93.7%	93.6%	93.0%
Tranquillity/rest/relaxation	36.6%	39.1%	40.7%	45.2%	41.4%
Beaches	30.3%	26.4%	30.2%	23.9%	26.8%
Scenery	34.9%	26.5%	22.2%	25.7%	24.9%
Visiting new places	25.2%	17.1%	14.6%	17.7%	16.4%
Price	19.9%	18.7%	16.3%	11.9%	15.1%
Ease of travel	8.3%	13.0%	13.0%	15.0%	13.4%
Security	6.7%	9.9%	12.2%	10.3%	10.6%
Culture	10.0%	11.6%	8.2%	8.8%	10.2%
Suitable destination for children	1.1%	10.3%	7.0%	14.2%	10.0%
Quality of the environment	8.6%	9.7%	10.1%	9.9%	9.9%
Sports	2.7%	3.9%	2.4%	2.9%	3.9%
Others	10.2%	6.9%	12.3%	6.9%	9.0%
* Multi-choise question					

How do they rate the destination?



Impression of their stay	Arrecife	Teguise	Tías	Yaiza	Lanzarote
Good or very good (% tourists)	92.8%	95.0%	95.7%	94.9%	95.2%



(Scale 1 - 10)	Arrecife	Teguise	Tías	Yaiza	Lanzarote
Accommodation	8.2	8.2	8.2	8.3	8.3
Quality of accommodation	8.6	8.6	8.5	8.6	8.6
Treatment at accommodation	8.2	8.1	8.1	8.4	8.3
Quality of the food	7.6	7.8	7.8	7.9	7.9
Environmental	8.4	8.4	8.5	8.4	8.5
Climate	8.5	8.4	8.5	8.6	8.5
Bathing areas	8.5	8.4	8.7	8.5	8.6
Tranquility	8.7	8.4	8.5	8.4	8.4
Cleanliness	8.4	8.4	8.5	8.4	8.5
Quality of the environment	8.4	8.4	8.5	8.5	8.5
Scenery	8.0	8.1	8.4	8.3	8.3
Restaurants	7.9	8.1	8.1	8.1	8.1
Quality of restaurants	8.4	8.4	8.4	8.5	8.4
Treatment from restaurant staff	7.9	8.1	8.1	8.1	8.1
Prices	7.8	8.0	8.0	7.9	8.0
Local food and drink	7.6	7.7	7.8	7.8	7.8
Leisure activities	7.1	7.7	7.5	7.6	7.6
Cultural activities	7.7	8.1	7.9	7.9	7.9
Sporting activities	7.5	7.8	7.6	7.8	7.8
Health-related activities, wellness	7.3	7.7	7.5	7.6	7.6
Organized excursions	7.6	7.9	7.5	7.9	7.8
Recreational facilities for children	6.8	7.9	7.3	7.8	7.6
Theme parks	6.5	7.2	7.6	7.1	7.3
Golf	7.1	7.4	7.2	7.2	7.3
Nightlife, fun	6.1	6.8	6.7	6.6	6.7
Services and infrastructures	8.3	8.4	8.5	8.4	8.4
Bus services	8.7	8.7	8.8	8.7	8.7
Hospitality	8.2	8.6	8.8	8.4	8.6
Security	8.6	8.7	8.7	8.7	8.7
Taxi services	8.4	8.4	8.5	8.5	8.5
State of roads	8.3	8.6	8.5	8.5	8.5
Car rental	8.0	8.2	8.2	8.1	8.2
Quality and variety of shops	7.6	7.7	7.8	7.7	7.7
Total	8.1	8.2	8.3	8.3	8.2

How many are loyal to the destination?



	Arrecife	Teguise	Tías	Yaiza	Lanzarote
Repeat tourists	62.3%	81.7%	85.1%	78.6%	81.4%
- Germany	75.9%	84.7%	84.1%	84.5%	84.6%
- Spanish Mainland	68.0%	82.4%	80.4%	85.7%	82.0%
- United Kingdom	70.5%	89.3%	89.6%	83.6%	87.0%
- Others	45.2%	60.7%	81.3%	63.4%	71.1%
Repeater (more than 3 visits)	19.6%	40.0%	45.3%	38.4%	41.1%
- Germany	31.4%	35.6%	39.7%	46.7%	40.5%
- Spanish Mainland	24.4%	25.1%	30.8%	36.4%	31.9%
- United Kingdom	20.2%	50.6%	51.0%	45.2%	48.5%
- Others	12.0%	20.2%	43.2%	21.8%	31.8%

